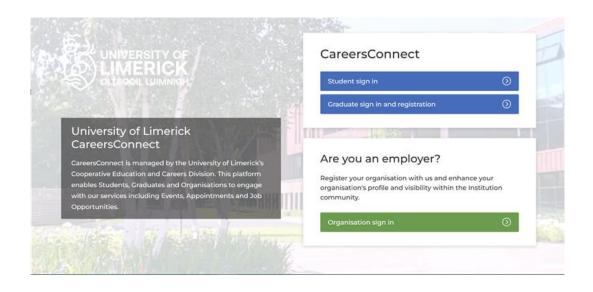
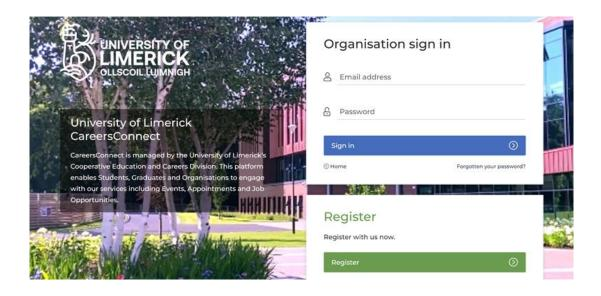


How to register with the UL Careers Service online vacancy system.

https://careersconnect.ul.ie

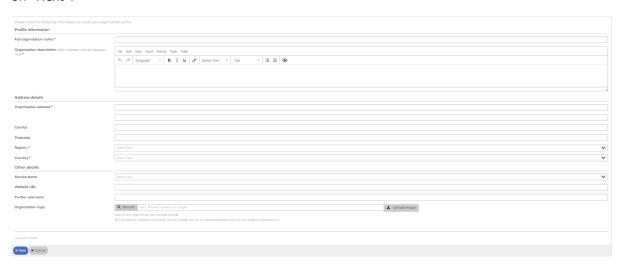
Start Under "Are you an employer?", click on "Organisation sign in"







**Step 1** Fields marked with an \* must be completed. Complete organisation information details. Click on "Next".



**Step 2** Complete fields as necessary. Fields marked with an \* must be completed. Click on "Next".



## Step 3 Click on "Next".

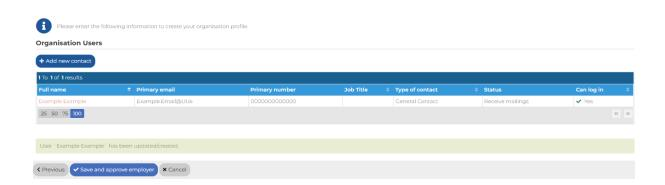




Step 4 Complete new contact information. Click on "Add User".



**Step 5** Click "save" to complete.



Once your organisation has been approved by the UL Careers Service you will receive an e-mail and you can add vacancies to the website.